





LED

System Power: 15W / 23W / 34W

Light Colour: 2700K / 3000K / 3500K / 4000K / PearlWhite / Sun /

BeCool / BeColor / GoldenBread / Fish&Seafood /

SpecialMeat / FreshMeat

Luminous flux: up to 3940Lm **Colour rendering** >80 / >90

index (CRI):

Luminaire Efficiency: up to 137Lm/W

Lighting Distribution: NarrowSpot 10°/ Spot 20° / Medium 25°/ Flood 44° /

OvalBasic 40° x 60° / WallBeam

Rotation angle / Swivel angle:

Protection rating.

IP20, III

350° / 34°

Class:

Color: StratoBlack / StratoSilver / Stratowhite / RAL Colours

Beam: Flood / Medium / NarrowSpot / OvalBasic / Spot /

WallWash

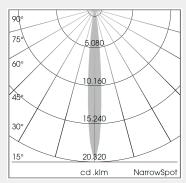


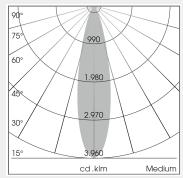


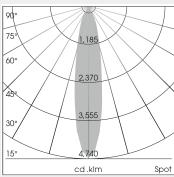
DETAILS

APPLICATION

Food Lighting Retail Lighting Architectural Lighting







MANUFACTURER



COUNTRY OF ORIGIN



INTARA ID

The semi-recessed luminaire Intara ID combines the low-key look of a recessed luminaire with the flexibility of a surface-mounted spotlight.